



3Q15 Financial Results

November 30, 2015



El Reconocimiento IR otorgado por la Bolsa de Valores de Colombia S.A. no es una certificación sobre la bondad de los valores inscritos ni sobre la solvencia del emisor. Así mismo, no implica una certificación sobre la calidad y veracidad del contenido, sólo denota una verificación sobre la existencia de la información en el sitio web del emisor. Grupo Éxito attended their accounting duties until 2014 under the rules and accounting principles generally accepted in Colombia, according to the Decrees 2649 and 2650 of 1993 and other applicable regulations. Additionally, in parallel, Grupo Éxito prepared the Consolidated Opening Statement as of 01/01/2014 under IFRS.

In the preparation of consolidated financial statements of Grupo Éxito in **IFRS** at December 31, 2014, management has used its best knowledge in relation to standards and interpretations and the facts and circumstances. Nevertheless, information provided may experience, changes or amendments to standards and rules or additional interpretations that may be issued by the International Accounting Standards Board ("IASB") that could change the regulation.

Therefore, until the Company and its subsidiaries prepare their first complete set of consolidated financial statements under IFRS at December 31, 2015 and set its date of transition as it is defined in IFRS 1, there is a possibility that Consolidated Comparative Reports may be adjusted.



3Q15 and 9M15 Consolidated Financial Results

Strategy Follow-Up 2015

Q&A Session



Consolidated Income Statement

Consolidated Income Statement	Grupo Éxito						
In millions of COP	3Q15 *	3Q14 **	% Var	9M15	9M14 **	% Var	
Sales	7,017,358	2,315,558	203.1%	12,892,688	7,111,056	81.3%	
Other Revenues	408,162	81,843	398.7%	577,715	231,459	149.6%	
Total Net Revenues	7,425,520	2,397,401	209.7%	13,470,403	7,342,515	83.5%	
Cost of Sales	(5,512,775)	(1,776,705)	210.3%	(10,013,330)	(5,506,371)	81.8%	
Gross Profit	1,912,745	620,696	208.2%	3,457,073	1,836,144	88.3%	
SG&A	(1,434,360)	(440,361)	225.7%	(2,589,455)	(1,314,738)	97.0%	
Depreciation & Amortization	(130,207)	(45,649)	185.2%	(244,882)	(149,540)	63.8%	
Total SG&A	(1,564,567)	(486,010)	221.9%	(2,834,337)	(1,464,278)	93.6%	
Recurring Operating Income (ROI)	348,178	134,686	158.5%	622,736	371,866	67.5%	
Non-Recurring Income and Expenses	(69,059)	(181)	38054.1%	(39,641)	6,123	-747.4%	
Operating Income (EBIT)	279,119	134,505	107.5%	583,095	377,989	54.3%	
Net Financial Income	75,339	23,245	224.1%	121,965	55,606	119.3%	
Income from associates & joint venture	3,804	2,692	41.3%	(3,820)	23,875	-116.0%	
Profit Before Tax (EBT)	358,262	160,442	123.3%	701,240	457,470	53.3%	
Income Tax	(121,000)	(42,715)	183.3%	(208,430)	(142,458)	46.3%	
Net Income	237,262	117,727	101.5%	492,810	315,012	56.4%	
Non-Controlling Interests (Minority Interest)	89,040	3,355	2553.9%	114,887	8,635	1230.5%	
Net Income attributable to Grupo Éxito	148,222	114,372	29.6%	377,923	306,377	23.4%	
Recurring EBITDA (ROI+D&A)	478,385	180,335	165.3%	867,618	521,406	66.4%	
EBITDA (EBIT+D&A)	409,326	180,154	127.2%	827,977	527,529	57.0%	

Information shown is a sum-of-the-parts structure as follows:

* 2015 figures: includes the quarterly results in Colombia and Uruguay and only financial results of September for the Brazil and Argentina operations.

**2014 figures are not comparable as excludes the operation of Grupo Disco in Uruguay as well as the outcomes from Brazil and Argentina.

grupo <mark>éxito</mark>

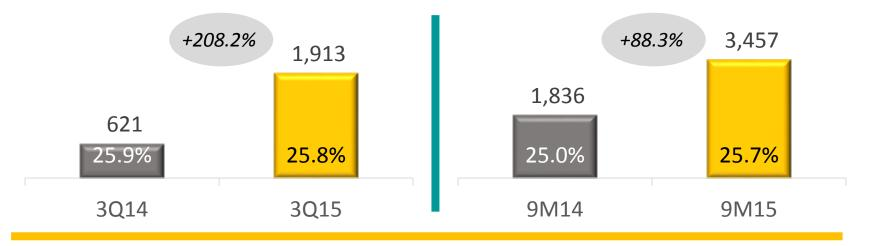
		3Q15			9M15	
	Total Sales (Bn COP)	% Var. Total Sales	%Var. SSS	Total Sales (Bn COP)	% Var. Total Sales	%Var. SSS
Grupo Éxito Sales	7,017	203.1%		12,893	81.3%	
Total Colombia	2,416	11.0%	1.8%	7,325	10.1%	-0.3%
Éxito	1,606	0.3%	1.9%	4,933	-1.2%	-1.0%
Carulla	368	1.8%	-0.3%	1,078	1.7%	0.0%
Discount	390	130.8%	4.3%	1,145	130.4%	4.9%
B2B*	52	54.3%	6.1%	169	62.6%	N/A
Total Brazil**	3,918	13.8%	3.8%	3,918	13.8%	3.8%
Food	2,268	8.0%	3.8%	2,268	8.0%	3.8%
Non food	957	-18.8%	-20.1%	957	-18.8%	-20.1%
E-commerce	693	74.2%	28.9%	693	74.2%	28.9%
Total Others	685			1,651		
Uruguay		300.0%	11.5%		233.5%	11.2%
Argentina**		26.2%	26.2%		26.2%	26.2%

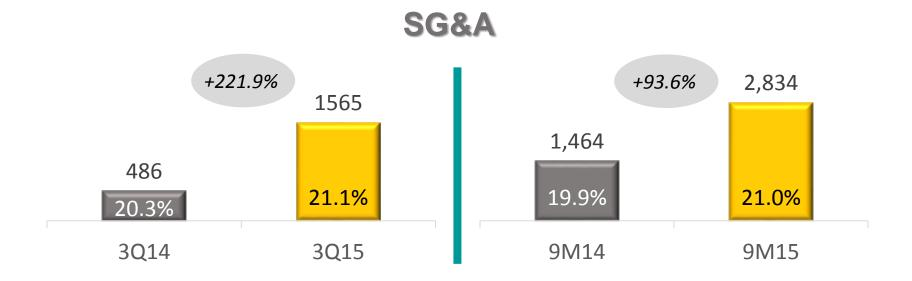
Variation on sales and Same Store Sales (SSS) are calculated on local currency

*B2B: Sales from Allies, Institutional and Cash & Carry

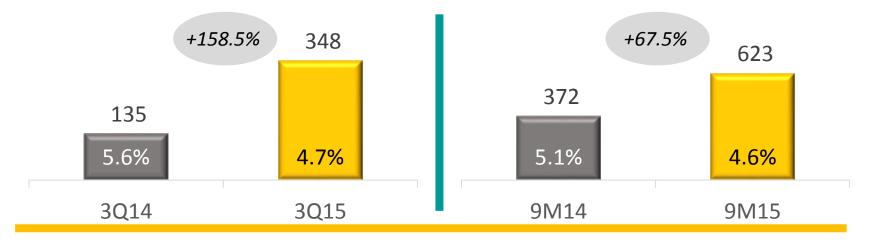
**Brazil and Argentina includes information of sales and variations for the month of September







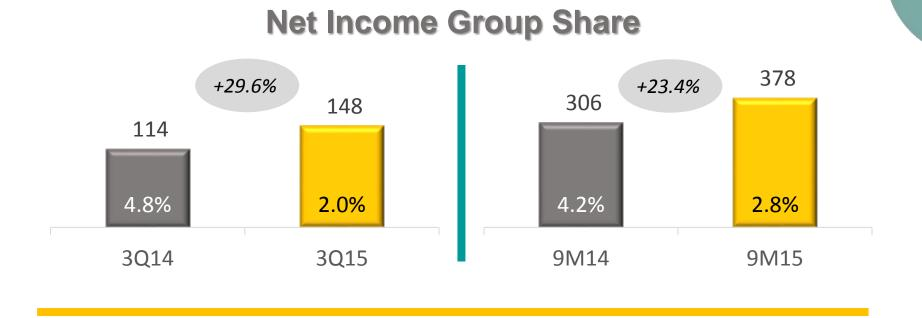
Recurring Operating Income



ROI by Segments



* 2015 figures: includes the quarterly results in Colombia and Uruguay and only financial results of September for the Brazil and Argentina operations.



- Positive contribution of GPA and Libertad
- Non-recurrent expenses amounted COP \$69.059 millions in 3Q15

All figures in BnCOP

	Sep 15
Short term debt (1)	4,146
Long term debt	7,449
Total gross debt	11,595
Cash and equivalents	- 4,965
Net Debt	6,630
EBITDA Proforma (2)	4,658
Net Debt/EBITDA Proforma	1.4 X

Forecasted Consolidated Pro-forma Net debt / Ebitda ratio at year end: 0.3x
Forecasted Holding Pro-forma Net debt / Ebitda ratio at year end: 3.4x

(1) Includes CDCI (Credito direto ao consumidor por intervenencia) Ioans; Grupo Éxito is currently analyzing this transaction under IFRS Colombia (2) EBITDA Pro-.forma is calculated based on LTM of Colombia, Brazil, Uruguay and Argentina

	Open	nings	Total Stores		
	9M15 Stores	9M15 Ksqm	September Stores	September Ksqm	
Grupo Éxito	125	79	2,561	3,801	
Brasil	93	64	1,925	2,786	
Colombia	24	13	548	819	
Uruguay	8	2	61	82	
Argentina	0	0	27	115	

- Total CAPEX of COP\$8.351 Bn 9M15.
- Including acquisition of GPA and Libertad of COP \$5.537 Bn.

Real Estate

More than 300.000 sqm of GLA, 9 Shopping Center operating, 2 recently opened and 3 more under construction in Colombia. Consolidated 790.000 sqm in South America.

Shopping Centers



Villavicencio Villavicencio GLA: 53,000sqm (51% Stake)



San Pedro Neiva GLA: 37,500sqm (51% Stake)

Sinceleio

Sinceleio

(51% Stake)



GLA: 20,500sqm





(80% Stake) Puerta Norte



Buenaventura Buenaventura GLA: 6.500sam (100% Stake)

Fontibon Bogotá GLA: 4,500sqm (100% Stake)

(100% Stake)

Caucasia Caucasia GLA: 2,500sqm



Barrancabermeja GLA: 1.500sam (51% Stake)

Openings



Wajiira Riohacha GLA: 20.000sqm (100% Stake)

Palmas

Medellín



Under Construction

Envigado Medellín GLA: 100.000sqm (100% Stake)





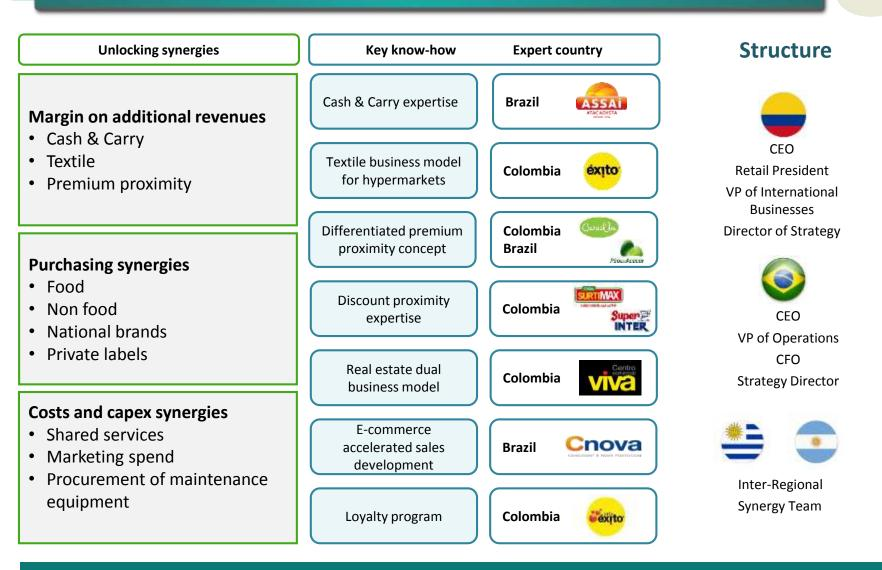
Barranguilla Barranguilla GLA: 64,500sqm (90% Stake)



La Ceja La Ceia GLA: 10,000sqm (100% Stake)

Grupo Exito is exploring the creation of the real estate vehicle to accelerate its expansion and enhance shareholder value. This is an opportunity to extract the hidden value embedded in the Company's commercial real estate portfolio to strengthen its position as a dominant player in Colombia.

Strong value added through synergies implementation



Objective: 50 bps margin increase in 4 years

Group Éxito results driven by strong net income growth:

- Colombia: positive quarter with LFL rebound and good level of profitability, despite an unfavorable mix of margin and inflation pressure in the costs.
- Brazil: good resilience thanks to food perimeter within difficult macroeconomic environment.
- Others: market share gained for Argentina and Uruguay together with high profitability level.

Grupo Éxito is now the leading retail in South America :

- Significant geographical footprint in 4 countries, bringing the opportunity to reach over 280 million people.
- Comprehensive coverage of customers' needs in 4 countries through a multi-format and omni-channel strategy.
- 1st national private company by sales and the largest private employer in the region.
- #1 in Colombia, Brazil (food and non-food), Uruguay and #3 in commercial real estate in Argentina.
- Value creation for shareholders through strong synergy potential to be captured and the creation of a Real Estate vehicle to finance expansion.



Exchange Rates

	Closing Rates			Average Rates		
Currency	Sep 15	Dec 14	Jan 14	Sep 15	Sep 14	
Uruguyan Peso	107.36	98.18	89.94	106.40	81.20	
Brazilian Real	784.02	-	-	786.42	-	
Argentine Peso	331.46	-	-	327.51	-	

This document contains certain forward-looking statements. This information is not historical data and should not be interpreted as guarantees of the future occurrence of such facts and data.

These statements are based on data, assumptions and estimates that the Group believes are reasonable. The Group operates in a competitive and rapidly changing environment. It is therefore not in a position to predict all of the risks, uncertainties or other factors that may affect its business, their potential impact on its business, or the extent to which the occurrence of a risk or a combination of risks could have results that are significantly different from those included in any forward-looking statement.

The forward-looking statements contained in this document are made only as of the date hereof.

Except as required by any applicable law, rules or regulations, the Group expressly disclaims any obligation or undertaking to publicly release any updates of any forward-looking statements contained in this press release to reflect any change in its expectations or any change in events, conditions or circumstances on which any forward-looking statement contained in this press release is based.